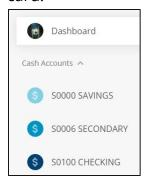


How To Lock/Unlock a Card

This feature allows you to lock or unlock your debit or credit card if you've lost or misplaced it.

Locating your debit card

• From the Dashboard, click or tap on the checking or savings account associated with the card.



• Click or tap on details & settings.



Locating your credit card

• From the left side of the Dashboard, click or tap on the card you wish to lock or unlock.



• Click or tap on details & settings.



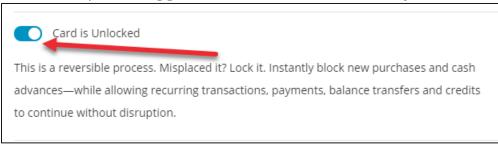


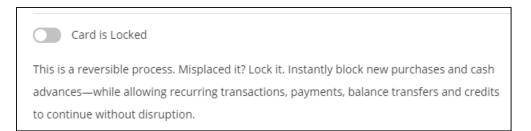
Next steps for both cards:

1. Click or tap on the card that you wish to lock or unlock.



2. Click or tap the toggle switch to lock or unlock your card.





3. A confirmation message will appear at the bottom of your screen that confirms your action.



If you need additional assistance, please contact us at 901-380-7400 and we'll be happy to help.